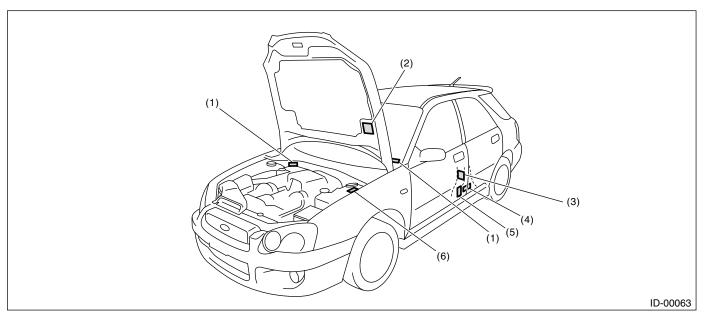
# 1. Identification

# A: IDENTIFICATION

#### 1. IDENTIFICATION NUMBER AND LABEL LOCATIONS

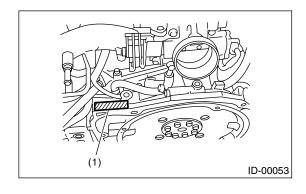
The VIN (Vehicle Identification Numbers) is used to classify the vehicle.

### POSITIONING OF THE PLATE LABEL FOR IDENTIFICATION



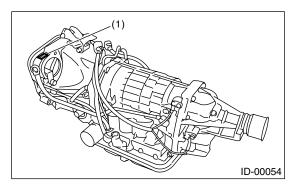
- (1) Vehicle identification number (VIN)
- (2) Emission control label
- (3) Tire inflation pressure label
- (4) Certification plate
- (5) Bar code label (USA model)
- (6) Model number plate

#### ENGINE



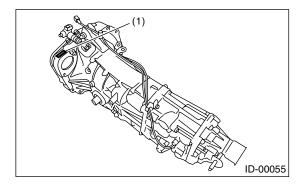
(1) Engine serial number

#### AUTOMATIC TRANSMISSION



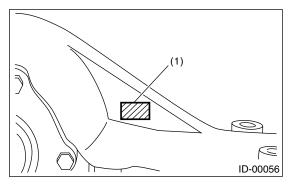
(1) Transmission serial number

#### MANUAL TRANSMISSION



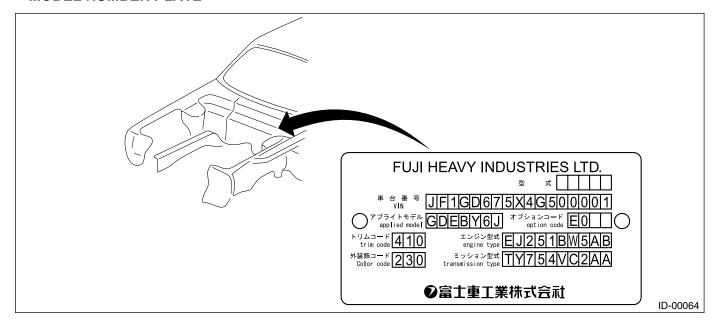
(1) Transmission serial number

## • REAR DIFFERENTIAL



(1) Type (white paint)

#### • MODEL NUMBER PLATE



## 2. MEANING OF V.I.N.

The meaning of the VIN is as follows: • ]JF1GD675X4G500001[

The starting and ending brackets ( ][ ) are stop marks.

Digits	Code	Meaning	Details	
1 to 3	JF1	Manufacturer body area	JF1: Passenger car, FHI made	
4	G	Car line	IMPREZA	
5	D	Body type	D: 4 Door Sedan G: Wagon	
6	6	Displacement	2: 2.0 L AWD Turbo 6: 2.5 L AWD 7: 2.5 L AWD Turbo	
7	7	Grade	5: TS 7: RS 8: OUTBACK 9: WRX 0: STi	
8	5	Restraint	5: Manual belts, dual airbag 6: Manual belts, dual airbag, side airbag	
9	Х	Check digit	0 to 9 & X	
10	4	Model year	4: 2004MY	
11	G	Transmission type	G: Full-time AWD 5-speed MT single range H: Full-time AWD 4-speed AT L: Full-time AWD 6-speed MT	
12 to 17	500001	Serial number	500001 or more: 4-Door Sedan 800001 or more: Wagon	

### 3. MODEL NUMBER PLATE

The model number plate indicates: the applied model, the option code, the trim code, the engine type, the transmission type, and the exterior color code. This information is helpful when placing orders for parts.

#### **GDECY6J**

Digits	Code	Meaning	Details	
1	G	Series	IMPREZA	
2	D	Body style	D: 4 Door Sedan G: Wagon	
3	Е	Engine displacement Drive system Suspension system	A: 2.0 L AWD Turbo E: 2.5 L AWD F: 2.5 L AWD Turbo	
4	С	Model year	C: 2004MY	
5	Υ	Destination	Y: Left-hand drive model for North America and Canada	
6	6	Grade	4: TS 6: RS 7: OUTBACK 8: WRX E: STi	
7	J	Transmission, fuel feed system	R: SOHC MPI 4-speed AT P: DOHC B MPI 4-speed AT J: SOHC MPI 5-speed MT AWD D: DOHC B MPI 5-speed MT AWD H: DOHC B MPI 6-speed MT AWD	

The engine and transmission type are as follows:

## • Engine

#### EJ251BW5AB

Digits	Code	Meaning	Details	
1 and 2	EJ	Engine type	EJ: 4 cylinders	
3 and 4	25	Displacement	20: 2.0 L 25: 2.5 L	
5	1	Fuel feed system	1: D-MPI SOHC-A 5: MPI Turbo 7: MPI High power turbo	
6	В	Exhaust regulations	_	
7	W	Transmission	W: MT X: AT	
8	5	Minor change	5: "5" is impressed on this vehicle.	
9 to 10	AB	Detailed specifications	Used when ordering parts. See the parts catalog for details.	

# • Transmission

# TY754VC2AA

Digits	Code	Meaning	Details	
1	Т	Transmission	T: Transmission	
2	Υ	Transmission type	Y: Full-time AWD MT center differential V: Full-time AWD AT center differential	
			Z: Full-time AWD AT MPT	
3 and 4	75	Classification	75: 5MT	
			85: 6N	· ·
			1A: AT	
5	4	Series	MT	4: 5MT
				6: 6MT
			AT	4: AT
6	V	Transmission specifica-	pecifica- V: Full-time AWD 5-speed MT with viscous couplin	
tions		tions	ferent	ial single range
			W: Fu	II-time AWD single range 6-speed MT
			Z: Ful	l-time AWD 4-speed AT with MPT
		Y: Full-time AWD 4-speed AT		I-time AWD 4-speed AT with VTD
7	С	Engine type	V, N: 920 DOHC Turbo	
			C, F:	925 SOHC
			H: 92	5 DOHC Turbo
8 to 10	2AA	Detailed specifications	Used when ordering parts. See the parts catalog for details.	

## • Rear differential

# EG

Code	Reduction gear ratio	LSD
EG	3.900	No
EH	4.111	No
EL	4.444	No
EF	3.545	Viscous
EJ	4.111	Viscous
HK	3.900	Mechanical

# • Option code

# U4FL

Digits	Code	Meaning	Details
1 and 2	U4	Destination	U4: USA CO: Canada
3 and 4	FL	Main option of vehicle	_